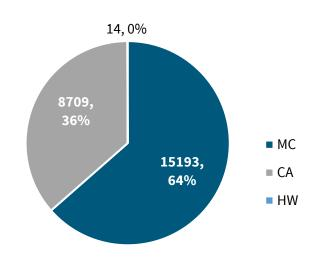


# Older Adults and Persons with Disabilities Membership Profile

# **TOTAL MEMBERSHIP: 23,916**

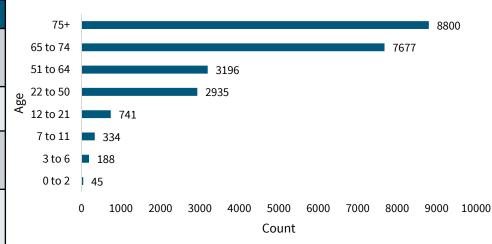
#### **Membership by LOB**



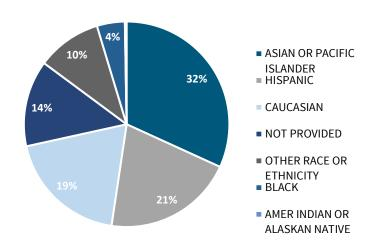
## Older Adults/PWD

Category	N	%
Person <65 with Disability	7431	31.07%
Senior	15003	62.73%
Senior with Disability	1482	6.20%
Grand Total	23916	100.00%

#### **Age Breakdown**



## Race/Ethnicity



# **Top Diagnosed Conditions**

Condition Diagnosis	Incidence in Seniors	Incidence in PWD
Essential Hypertension	40%	18%
Diabetes with or without Complication	26%	16%
Disorders of Lipid Metabolism	20%	10%
Anxiety, Fear Related Disorders, or Depression	4%	9%

#### **Language Preference**

